
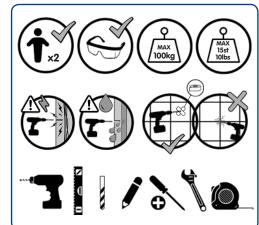
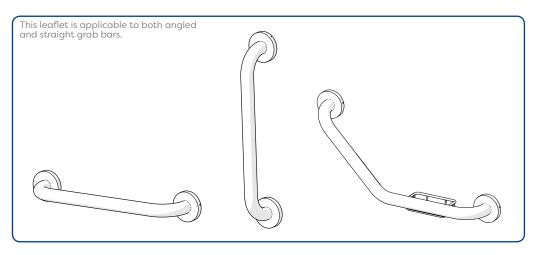
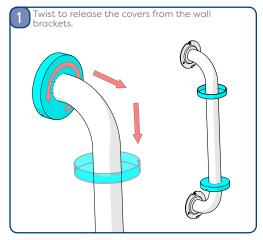
## SAFETY & CARE

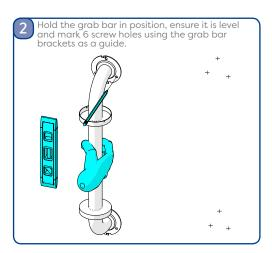
- 1. Always take care when using power tools, particularly if there is any water in the working area.
- 2. For different wall types you will need to ensure that you are using the correct type of fixing for the material of the wall. Wall fixings are not supplied with this product.
- 3. This product must only be fitted to solid brick, concrete block walls or similarly strong materials offering appropriate support for the maximum safe working load.
- 4. When drilling into a tiled surface do not use a hammer drill.
- **5.** Always use a drill bit that is suitable for the surface that is being drilled.
- **6.** To retain the best quality finish, clean product regularly with a soft damp cloth.
- 7. Do not use abrasive or chemical cleaners, as these will damage the product.
- 8. The maximum safe working load for the product is 100kg distributed evenly.

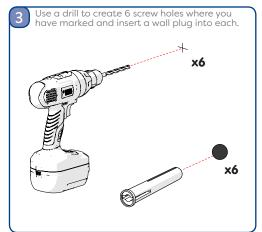


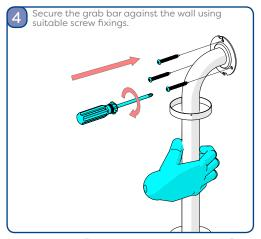


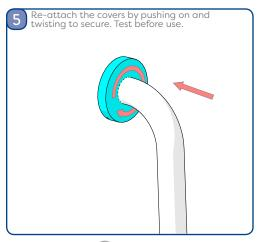


















+44 (0) 1264 365881



+44 (0) 1264 356437



info@croydex.co.uk



www.croydex.com